

Submersible pumps





Sewage water



Domestic use



Civil use



Industrial use

PERFORMANCE RANGE

- Flow rate up to **750 l/min** $(45 \text{ m}^3/\text{h})$
- Head up to **15.5 m**

APPLICATION LIMITS

- 5 m maximum immersion depth (with a sufficiently long power cable)
- Maximum liquid temperature +40 °C
- Passage of solids:
 - up to Ø 40 mm for VX /35
 - up to **Ø 50 mm** for VX /50
- Minimum immersion depth for continuous service:
 - 290 mm for VX8 and VX 10
 - 330 mm for VX 15
 - 360 mm for VX 20

CONSTRUCTION AND SAFETY STANDARDS

- Power cable length:
 - **5 m** for VX8-10/35, VX8-10/50
 - **10 m** for VX15/35, VX15/50
- Float switch for single-phase versions

EN 60034-1 EN 60335-1 IEC 60034-1 IEC 60335-1 CEI 61-150 **CEI 2-3**



CERTIFICATIONS

Company with management system certified DNV ISO 9001: QUALITY





INSTALLATION AND USE

VX pumps are recommended for domestic, civil and industrial applications in all cases where the water contains suspended solids up to \emptyset 50 mm, for example **groundwater**, surface water, sewage and dirty water.

They are for example suitable for draining flooded areas such as cellars, underground car parks, car washes, for emptying cesspools and for sewage disposal.

These pumps distinguish themselves for their reliability, which can be best appreciated under automatic operating conditions in fixed installations.

PATENTS - TRADE MARKS - MODELS

- Patent n. EP2313658
- Patent n. IT0001428923

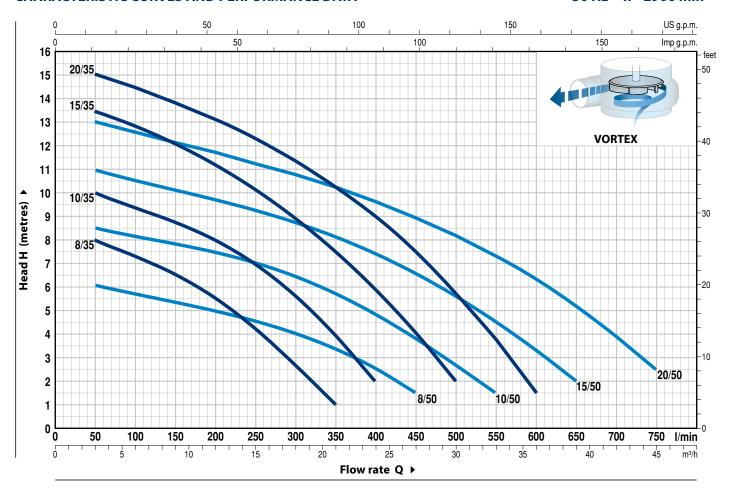
OPTIONS AVAILABLE ON REQUEST

- VX8-10 pumps with a **10 m** power cable.
 - N.B.: Standard EN 60335-2-41 states that the power cable must be 10 m long for outdoor applications
- Single-phase pumps without float switch
- Other voltages or 60 Hz frequency



CHARACTERISTIC CURVES AND PERFORMANCE DATA

50 Hz n= 2900 min⁻¹



M	ODEL	POWE	R (P2)	m³/h	0	3	6	12	18	21	24	27	30	33	36	39	45
Single-phase	Three-phase	kW	HP	Q //min	0	50	100	200	300	350	400	450	500	550	600	650	750
VXm 8/35	VX 8/35	0.55	0.75		9	8	7.5	5.5	2.7	1							
VXm 10/35	VX 10/35	0.75	1		11	10	9.5	8	5.7	4	2						
VXm 15/35	VX 15/35	1.1	1.5		14	13.5	12.8	11.2	9	7.7	6	4	2				
VXm 20/35	VX 20/35	1.5	2		15.5	15	14.5	13	11.5	10.3	9	7.5	5.8	3.8	1.5		
VXm 8/50	VX 8/50	0.55	0.75	H metres	6.5	6	5.8	5	4	3.3	2.5	1.5					
VXm 10/50	VX 10/50	0.75	1		9	8.5	8.2	7.5	6.5	5.8	5	3.8	2.5	1.5			
VXm 15/50	VX 15/50	1.1	1.5		11.5	11	10.5	9.8	8.7	8	7.5	6.5	5.5	4.5	3.5	2	
VXm 20/50	VX 20/50	1.5	2		13.5	13	12.5	11.5	10.7	10	9.5	9	8	7.5	6.5	5	2.5

 $\mathbf{Q} = \text{Flow rate} \quad \mathbf{H} = \text{Total manometric head}$

Tolerance of characteristic curves in compliance with EN ISO 9906 Grade 3B.



POS	. COMPONENT	CONSTRUCTION CHARACTERISTICS
1	PUMP BODY	Cast iron with an Epoxy Electro Coating treatment for a greater resistance to corrosion, with threaded port in compliance with ISO 228/1
2	BASE	Stainless steel AISI 304
3	IMPELLER	VORTEX type AISI 304 stainless steel (Cast iron with an Epoxy Electro Coating treatment for VX 15). The VORTEX impeller allows the pumping of solid bodies with a diameter of up to 50 mm and thanks to its particular geometry it ensures a safe anti-clogging operation.
4	MOTOR CASING	Stainless steel AISI 304
5	MOTOR CASING PLATE	Stainless steel AISI 304 for VX 8-10 Cast iron with an Epoxy Electro Coating treatment for VX 15-20
6	MOTOR SHAFT	Stainless steel AISI 431

DOUBLE MECHANICAL SEAL IN OIL CHAMBER

Seal	Shaft	Position		Materials		
Model	Diameter		Stationary ring	Rotational ring	Elastomer	
MG1-14D SIC	Ø 14 mm	Motor side	Silicon carbide	Graphite	NBR	
MIGI-14D SIC	Ø 14 mm	Pump side	Silicon carbide	Silicon carbide	NBR	

Double mechanical seal with an intermediate oil chamber, with silicon carbide chute slides for a greater resistance to abrasion and wear and for a longer life of the pump.

BEARINGS

Pump	Model
VX 8-10	6203 ZZ / 6203 ZZ
VX 15-20	6303 2RS - C3 / 6203 ZZ
CAPACITOR	EN 60252-1/A1 (D) (DYE)

(only for single-phase versions)

ELECTRIC MOTOR

Electric motors produced to a high quality standard, subjected to the most rigorous checks to ensure excellent insulation. The impregnation of the winding, achieved with high quality resins, is followed by treatment in an oven for up to eight hours, thus ensuring the long working life of the motor.

VXm: single-phase 230 V - 50 Hz

with thermal overload protector incorporated into the winding

VX: three-phase 400 V - 50 Hz

- Insulation: class F
- Protection: IP X8

POWER CABLE

Power cable encapsulated in epoxy resin both in the area of the grommets and at the point where the wires exit the sheath, resulting in an absolute insulation from moisture and water infiltration.

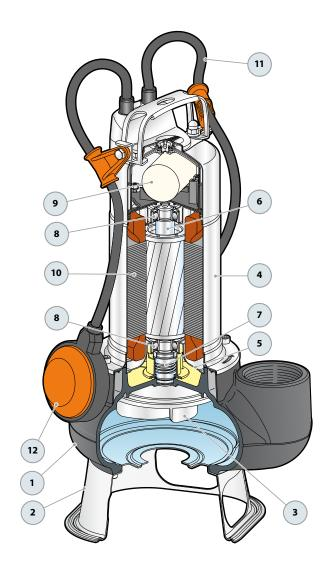
H07 RN-F" type (with Schuko plug for single-phase versions only)

Standard length:

- 5 metres for VX 8-10,
- 10 metres for VX 15-20

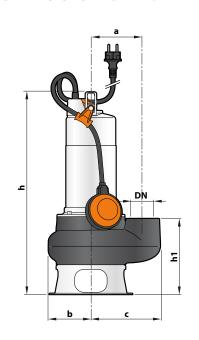
12 FLOAT SWITCH

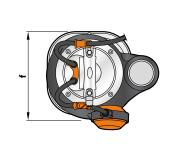
(only for single-phase versions)

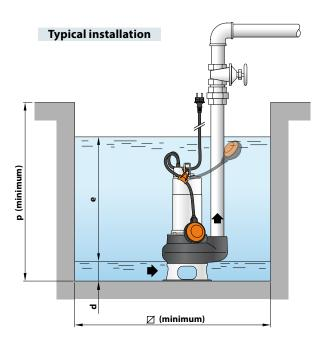




DIMENSIONS AND WEIGHT







M	ODEL	PORT	Passage				D	IMENSI	ONS m	m				k	g
Single-phase	Three-phase	DN	of solids	a	b	С	f	h	h1	d	e	р	Ø	1~	3~
VXm 8/35	VX 8/35							425						13.7	12.6
VXm 10/35	VX 10/35	41/11	Ø 40	115	0.5	140	200	440	150					15.2	14.0
VXm 15/35	VX 15/35	11/2"	Ø 40 mm	115	95	148	200	473	158	55				18.0	16.4
VXm 20/35	VX 20/35							503			plde	500	500	20.2	18.0
VXm 8/50	VX 8/50							436			variable		500	14.2	13.1
VXm 10/50	VX 10/50	3"	Ø 50	115	0.5	155	200	451	160	-	>			15.7	14.5
VXm 15/50	VX 15/50	2"	Ø 50 mm	115	95	155	200	484	169	60				18.5	16.9
VXm 20/50	VX 20/50							514						20.7	18.5

ABSORPTION

MODEL	VOL	ΓAGE
Single-phase	230 V	240 V
/Xm 8/35	4.3 A	4.2 A
/Xm 10/35	5.5 A	5.4 A
VXm 15/35	7.0 A	6.9 A
/Xm 20/35	9.6 A	9.4 A
Xm 8/50	4.3 A	4.2 A
/Xm 10/50	5.5 A	5.4 A
/Xm 15/50	7.0 A	6.9 A
/Xm 20/50	9.6 A	9.4 A

MODEL	VOLTAGE								
Three-phase	230 V	400 V	240 V	415 V					
VX 8/35	2.8 A	1.6 A	2.7 A	1.6 A					
VX 10/35	3.8 A	2.2 A	3.6 A	2.1 A					
VX 15/35	4.7 A	2.7 A	4.5 A	2.6 A					
VX 20/35	6.4 A	3.7 A	6.1 A	3.5 A					
VX 8/50	2.8 A	1.6 A	2.7 A	1.6 A					
VX 10/50	3.8 A	2.2 A	3.6 A	2.1 A					
VX 15/50	4.7 A	2.7 A	4.5 A	2.6 A					
VX 20/50	6.4 A	3.7 A	6.1 A	3.5 A					

CAPACITOR

MODEL	CAPACITANCE	
Single-phase	(230 V or 240 V)	
VXm 8/35	20 μF 450 VL	
VXm 10/35	25 μF 450 VL	
VXm 15/35	35 μF 450 VL	
VXm 20/35	35 μF 450 VL	
VXm 8/50	20 μF 450 VL	
VXm 10/50	25 μF 450 VL	
VXm 15/50	35 μF 450 VL	
VXm 20/50	35 μF 450 VL	

PALLETIZATION

	TIPO	GROUPAGE	CONTAINER		
Monofase	Trifase	n. pumps	n. pumps		
VXm 8/35	VX 8/35	45	60		
VXm 10/35	VX 10/35	45	60		
VXm 15/35	VX 15/35	30	45		
VXm 20/35	VX 20/35	30	45		
VXm 8/50	VX 8/50	45	60		
VXm 10/50	VX 10/50	45	60		
VXm 15/50	VX 15/50	30	60		
VXm 20/50	VX 20/50	30	45		